

**Bill Lockyer, Attorney General** California Department of Justice Division of California Justice Information Services Bureau of Criminal Information and Analysis CRIMINAL JUSTICE STATISTICS CENTER

## Preliminary Report

## CRIME in 2003 January Through June

This report compares preliminary crime counts for January through June 2003 with final counts for the same period in 2002 for California law enforcement jurisdictions serving populations of 100,000 or more. The 79 jurisdictions which met this criterion in 2002 and 2003 account for approximately 65 percent of all crimes reported in the state.

Law enforcement jurisdictions are grouped into three categories:

- Police departments (provide law enforcement services to cities).
- Sheriff's departments (provide law enforcement services to unincorporated areas<sup>1</sup> within counties).
- Contract cities (cities that contract for law enforcement services, usually with a sheriff's department, rather than maintain their own police force).

The 2003 crime data used in this report are preliminary and are subject to change. It should also be noted that crime rates are not used in this report but are included in the annual *Crime in California* publication.



## Facts at a Glance

**CALIFORNIA CRIME INDEX (CCI)** offenses include homicide, forcible rape, robbery, aggravated assault, burglary, and motor vehicle theft.

During the first six months of 2003, the number of reported CCI offenses increased 0.9 percent when compared to the same period in 2002.



The **VIOLENT CRIME** category includes the offenses of homicide, forcible rape, robbery, and aggravated assault.

During the first six months of 2003, the number of reported violent crimes decreased 3.7 percent when compared to the same period in 2002. The decrease in this category can be attributed to a decrease in each of the violent offense categories for this period.



The **PROPERTY CRIME** category includes the offenses of burglary and motor vehicle theft.

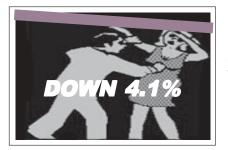
During the first six months of 2003, the number of reported property crimes increased 3.4 percent when compared to the same period in 2002. The increase in this category was mostly influenced by an increase in the number of reported motor vehicle thefts for this period.





**HOMICIDE** - The willful (nonnegligent) killing of one human being by another. Homicide includes murder and nonnegligent manslaughter.

The number of homicides reported during the first six months of 2003 decreased 1.7 percent when compared to the same period in 2002.




**FORCIBLE RAPE -** The carnal knowledge of a female forcibly and against her will. Assaults or attempts to commit rape by force or threat of force are included.

Reported forcible rapes decreased 4.1 percent in number during the first half of 2003 when compared to the same period in 2002.



**ROBBERY** - The taking or attempting to take anything of value from the care, custody, or control of a person or persons by force or threat of force or violence and/or by putting the victim in fear.

During the first six months of 2003, reported robberies decreased 2.2 percent in number when compared to the same period in 2002.




AGGRAVATED ASSAULT - The unlawful attack or attempted attack by one person upon another for the purpose of inflicting severe or aggravated bodily injury. This type of assault is usually accompanied by the use of a weapon or by means likely to produce death or great bodily harm.

The number of aggravated assaults reported during the first six months of 2003 decreased 4.5 percent when compared to the same period in 2002.



**BURGLARY -** The unlawful entry of a structure to commit a felony or theft. Attempted burglary is included.


During the first six months of 2003, the number of reported burglaries remained virtually unchanged when compared to the same period in 2002.



**MOTOR VEHICLE THEFT -** The theft or attempted theft of a motor vehicle.

There was a 6.7 percent increase in the number of motor vehicle thefts reported during the first six months of 2003 when compared to the same period in 2002.





Links to: Data Table in PDF format CJSC Home Page CJSC List of Publications Attorney General's Home Page